| VIVID ENERGIES |
|--|
| LED Lighting Solutions For Our Future And Your Bottom Line |











| Type: | |
|--------------|--|
| Project: | |
| Description: | |

Wash Down NSF Linear High Bay





Up To

FEATURES

NSF Certified

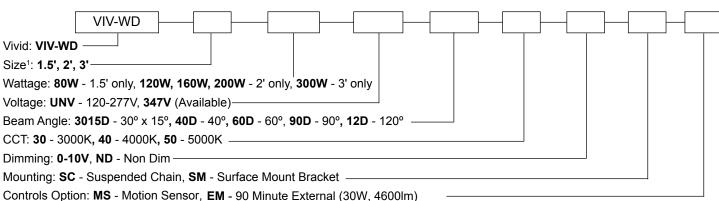
- Fixture is durable, waterproof, dustproof, and NSF/ANSI 2 certified
- Applications include meat processing, chemical, and beverage facilities
- Fixtures approved for food zone (non-contact), splash zone, and non-food zone
- Working temperature as low as -40°~50° C
- Lumen packages available up to 45,000
- UL approved external battery

SPECIFICATIONS

| Model Number | Dimensions | Input Voltage | Wattage | ССТ | PF | Efficacy |
|-----------------|---------------------|--------------------------------|------------------|-------------------------|-------|-------------------|
| VIV-WD-1.5 | ø 18" x 9.8" x 2.7" | | 80W | | | |
| VIV-WD-2 | ø 22" x 9.8" x 2.7" | 120V-277V, 347V (Available) | 120W, 160W, 200W | 3000K 4000K 5000K | >0.90 | Up to 160 Lm/W |
| VIV-WD-3 | ø 32" x 9.8" x 2.7" | | 300W | | | |

ORDERING GUIDE

Sample Number: VIV-WD-2-80W-UNV-60D-50-0-10V-SC-MS



¹ Refer to chart for specific wattage based on size

| VIVID ENERGIES |
|--------------------------------|
| LED Lighting Solutions For Our |

Future And Your Bottom Line

| N | SE) |
|----------|-----|
| The same | |









| Type: | |
|--------------|--|
| Project: | |
| Description: | |

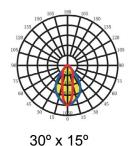
IP66

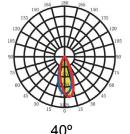


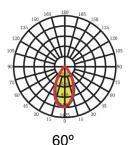


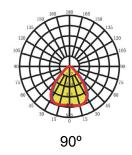
IP66 fixtures withstand daily wash-downs and prevent bacteria growth and introduction of other contaminants

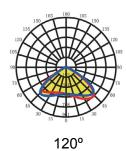
PHOTOMETRY (BEAM ANGLE)



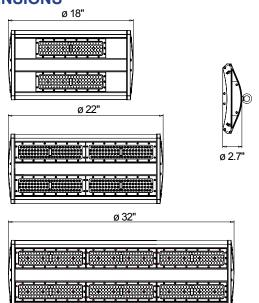




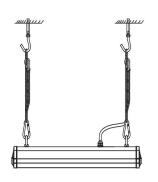




DIMENSIONS



MOUNTING



Suspended Chain (Galvanized Iron)



Surface Mount Bracket (Stainless Steel)